

NWS Holdings Limited

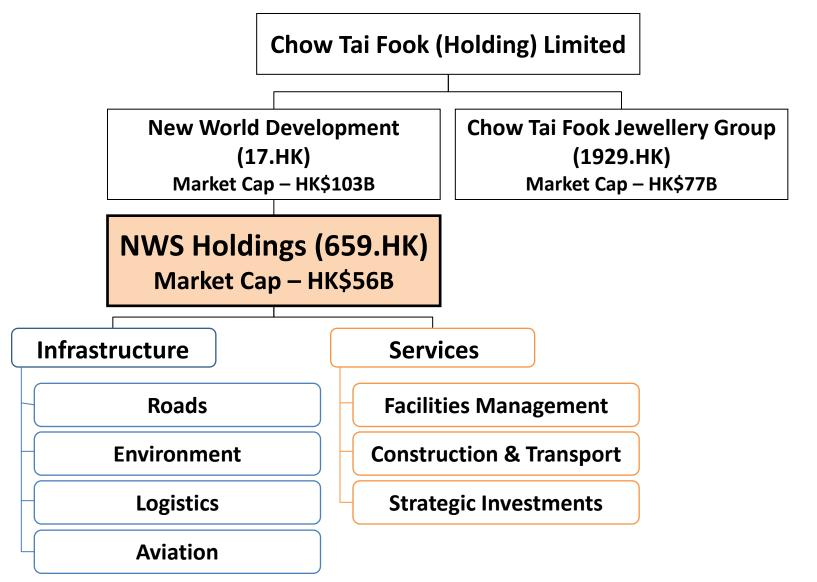
FY2018 Annual Results





Background





Agenda



- Result Highlights
- Financials
- Segment Updates
- Outlook
- Q & A

Result Highlights



Financial Performance

- Robust growth & record results
 - Revenue up 12% to HK\$35B
 - AOP up 8% to HK\$5.2B
 - PAT up 8% to HK\$6.1B
- > Infrastructure AOP up 21%
 - Mainly driven by Roads, Environment and Aviation
 - Healthy organic and acquisition growth
- Services AOP down 16%
 - Good performance of Construction business offset by the decline of Facilities Management
- Exceptional items
 - Total partial disposal and fair value gains from BCIA HK\$1.9B
 - Impairment losses on underperforming projects HK\$0.6B

Result Highlights



<u>Infrastructure</u>

Roads (AOP up 32%)

- > Traffic up 10%
- 6-month AOP from Suiyuenan Expressway

Environment (AOP up 26%)

- > SUEZ NWS water sales and wastewater treatment volume up 9%
- Derun steady organic growth; extra capacity; lump sum VAT subsidy

Logistics (AOP up 2%)

- > ATL occupancy 97.2%; average rental up 4%
- CUIRC throughput up 8%
- Ports combined throughput up 3%

Aviation (AOP up 14%)

> Fleet size up 21 to 111

Result Highlights



Services

Facilities Management (AOP down 124%)

- Steady performance of HKCEC offset by full-year loss of GHK Hospital during its ramp-up phase
- Free Duty losses narrowed in 2HFY2018

Construction & Transport (AOP up 7%)

- Construction vibrant property market and strong order book
- Transport persisting operating pressures from rail competition and rising costs

Financial Summary



For the year ended 30 June	2018 (HK\$'M)	2017 (HK\$'M)	Change (%)
Revenue	35,114.8	31,385.0	12
Attributable Operating Profit (AOP)	5,231.9	4,840.3	1 8
Profit Attributable to Shareholders (PAT)	6,068.8	5,628.9	8
Basic Earnings per share (HK\$)	1.56	1.46	7
Dividend per share (HK\$)	0.78	1.45	Note

Note: Total dividend in FY2018 increased by 7% after excluding the special dividend of HK\$0.72 per share in FY2017.

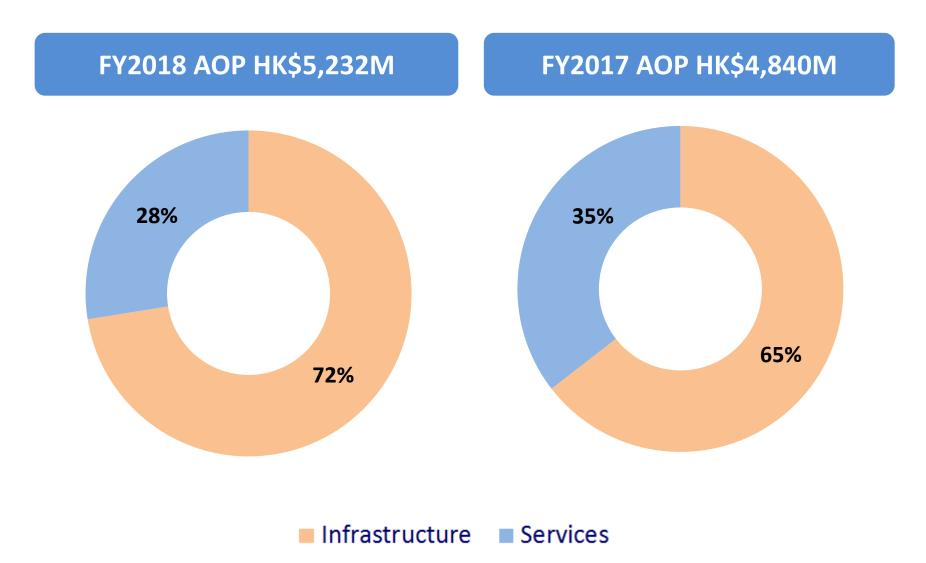




	As at 30 Jun 2018 (HK\$'M)	As at 31 Dec 2017 (HK\$'M)
Total cash and bank balances	6,657	6,421
Total debt	10,175	12,570
Net debt position	3,518	6,149
Total equity	50,124	48,874
Net gearing ratio	7%	13%

AOP by Division (Two-pillar approach)



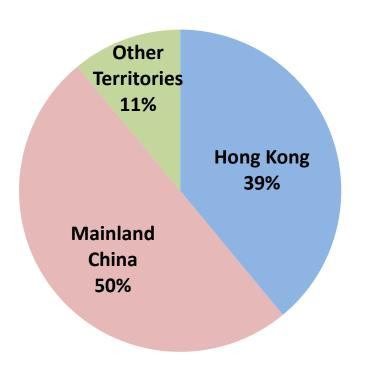


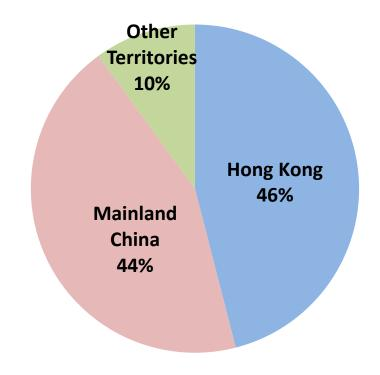
AOP by Region



FY2018 AOP HK\$5,232M

FY2017 AOP HK\$4,840M

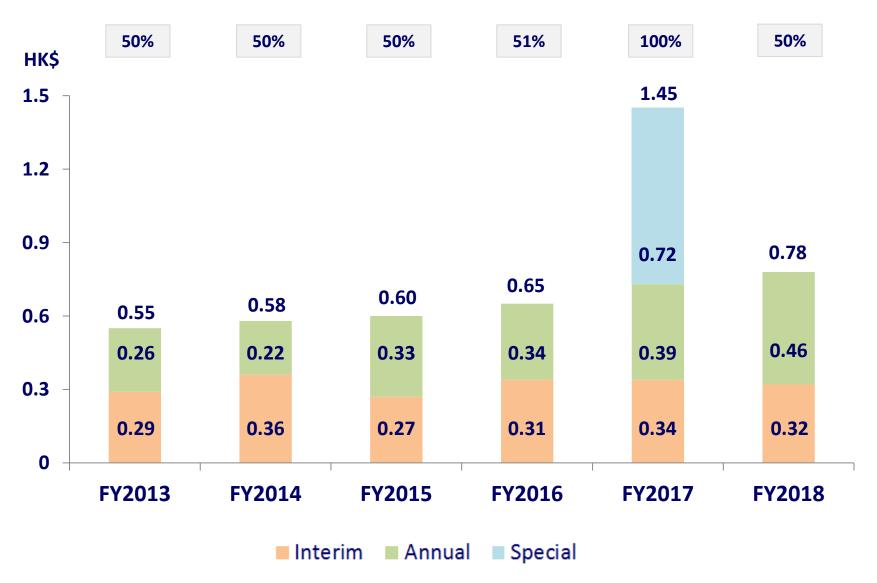




Dividend Per Share



Dividend Payout Ratio

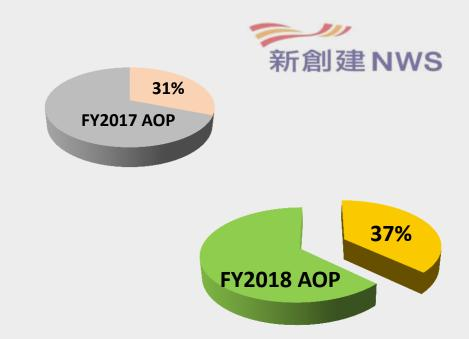






		1	
For the year ended 30 June	2018 (HK\$'M)	2017 (HK\$'M)	Change (%)
Roads	1,947.1	1,479.1	1 32
Environment	494.1	392.1	1 26
Logistics	654.6	641.2	1 2
Aviation	695.2	610.5	14
Total	3,791.0	3,122.9	1 21

Roads - Overview



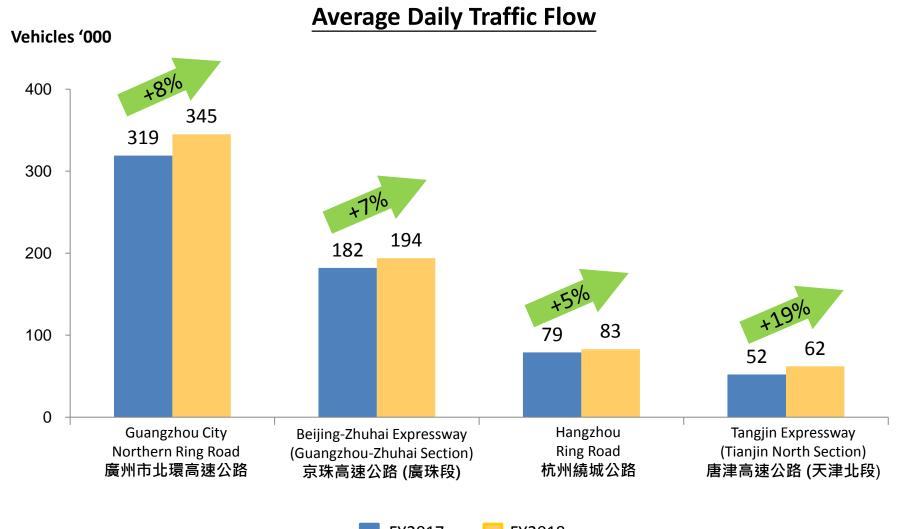


- 15 projects in Guangdong, Guangxi, Shanxi, Zhejiang, Tianjin and Hubei
- Total length approx. 700km
- Immediate AOP from Suiyuenan Expressway

Roads – Highlights (Cont'd)



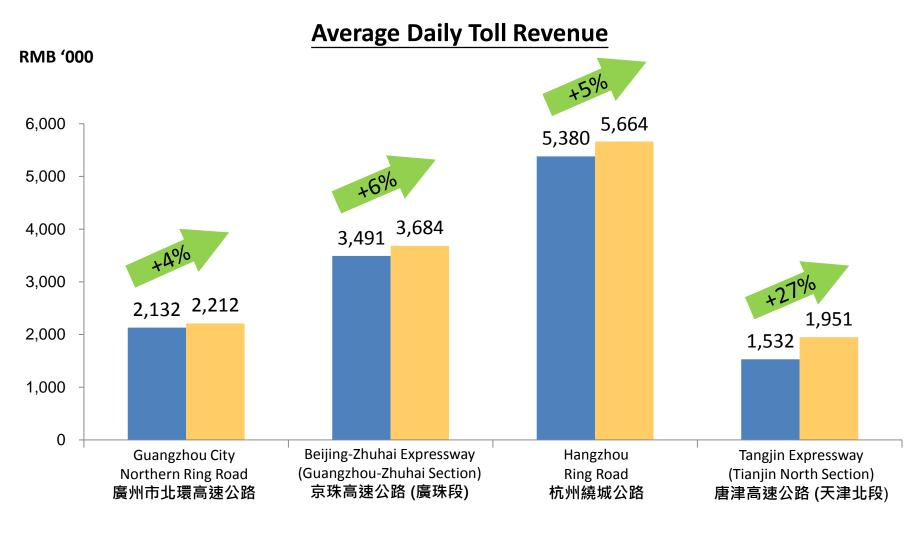
Overall traffic up 10% (excluding Suiyuenan Expressway)



Roads – Highlights (Cont'd)



AOP up 32% (10% without RMB impact)

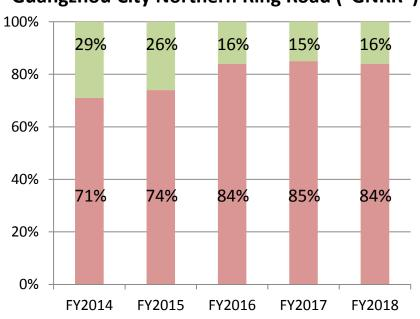


Roads – Highlights (Cont'd)

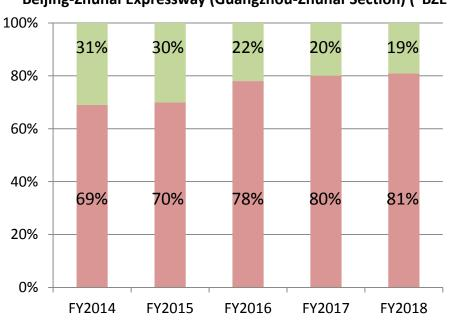


Traffic Mix

Guangzhou City Northern Ring Road ("GNRR")



Beijing-Zhuhai Expressway (Guangzhou-Zhuhai Section) ("BZE")

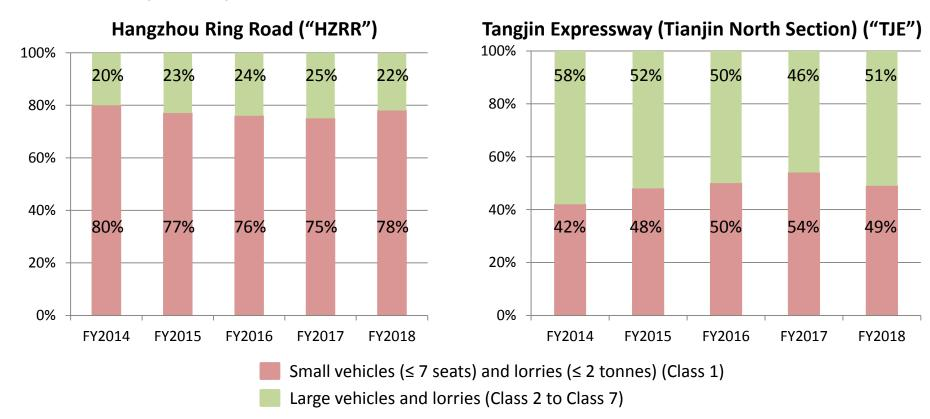


- Small vehicles (≤ 7 seats) and lorries (≤ 2 tonnes) (Class 1)
- Large vehicles and lorries (Class 2 to Class 5)
- ☐ Growth of Class 1 vehicles in FY2016 due to the implementation of comprehensive toll-by-weight in Guangdong whereby certain types of Class 2 and 3 vehicles were treated as Class 1 vehicles
- BZE traffic mix shift reflected the steady growth of vehicle ownership

Roads – Highlights (Cont'd)



Traffic Mix (Cont'd)

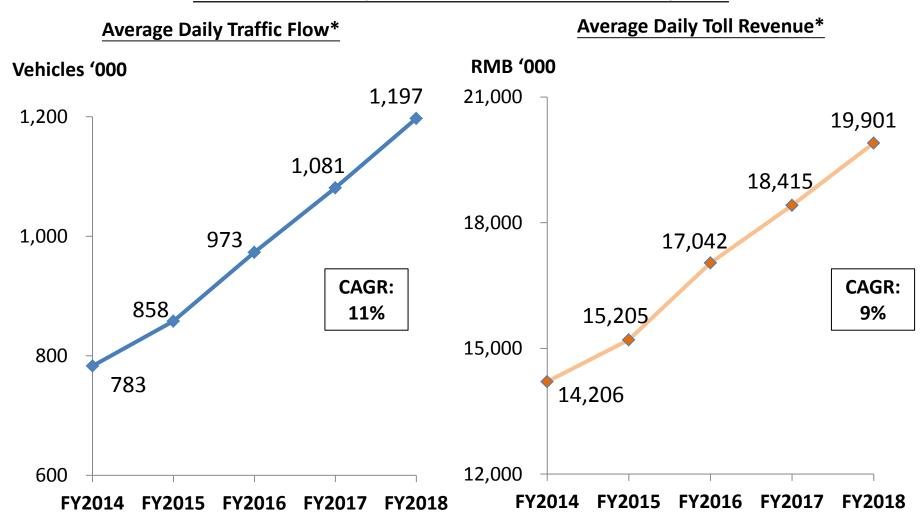


- HZRR traffic mix shift reflected the growth of passenger cars and light goods vehicles
- ☐ TJE traffic mix shifted towards heavy vehicles partly due to traffic control measures in Beijing and Tianjin

Roads – Highlights (Cont'd)

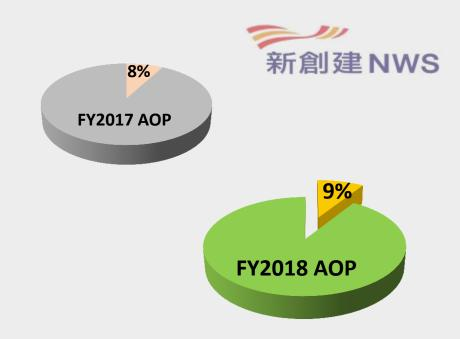


5-Year Summary (Mainland China Road Projects)



^{*} For existing roads projects as at 30 June 2018 (excluding Suiyuenan Expressway which was acquired in Jan 2018)

Environment – Overview





- SUEZ NWS
- Chongqing Derun Environment ("Derun")

Environment – Highlights



> SUEZ NWS

- Water sales and wastewater treatment volume up 9% with full year contribution from Pillar Point Sewage Treatment Plant
- Waste treatment volume up 8%

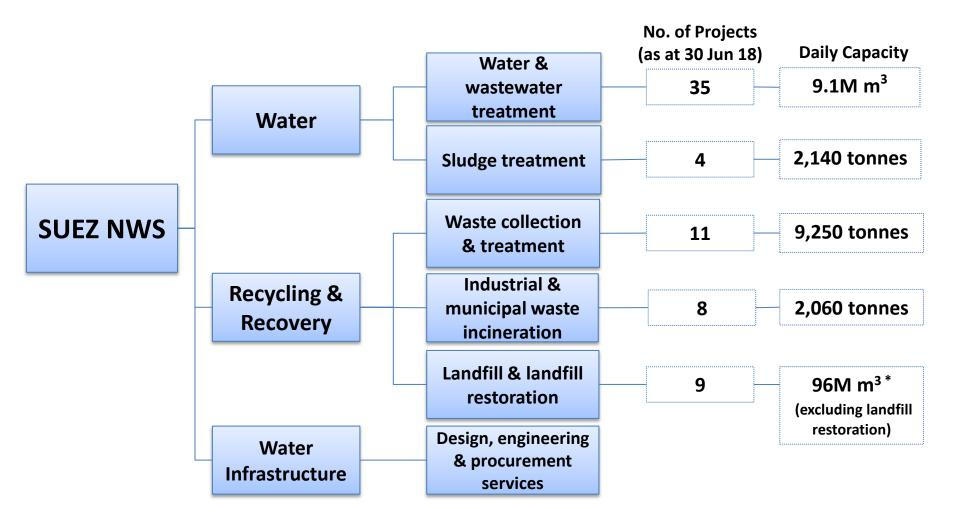
> Derun

- New waste-to-energy plant in Chongqing commenced operation in Jan 2018 (1,000 tonnes/day)
- Lump sum VAT subsidy on sewage business

Environment – SUEZ NWS (NWS: 42%)







^{*}Total capacity

Environment – Derun (NWS: 12.55%)



- Chongqing Water Group (SHA:601158)
 - Water and wastewater plants (4.6M m³/day)
- Chongqing Sanfeng Environment
 - Waste to energy plants (14,250 tonnes/day)





新創建NWS

Environment – New projects awarded

SUEZ NWS

Location	Project	Daily Capacity (tonnes/m³)	Total Investment	Expected Completion
Shaanxi		5,000 m ³	RMB 80M	2019
Hainan	Wastewater	12,000 m ³	RMB 100M	Phase 1 – operational Phase 2 – 2020
Jiangsu		40,000 m ³	RMB 84M	Phase 1 – operational Phase 2 – 2021
Kaohsiung	Waste incineration	80 tonnes	NT\$ 650M^	2018

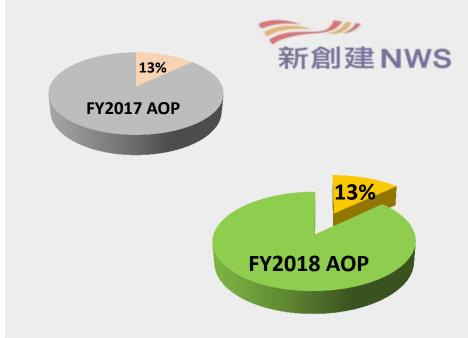
Derun


Location	Project	Scale	Total Investment	Expected Completion
Changaing	Changsheng River Remediation	River length 29 km	RMB 2.5B	2021
Chongqing	Changsheng Bridge Landfill Restoration	1,037 mu	RMB 253M	Operational
Chengdu	Environmental Remediation *	River length 18.68 km	RMB 1.4B	2020

[^] Acquisition cost of SUEZ NWS

^{*} Selected as preferred bidder in Jun 2018

Logistics – Overview





- 1 logistics centre in Hong Kong
- 3 port projects in Xiamen and Tianjin
- 1 rail container terminal network across Mainland China

Logistics – Premium warehouse



FY2018 Average Rental



ATL Logistics Centre



6M

Leasable Area (sq. ft.)

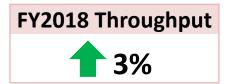
56%

Attributable Interest

97.2%

FY2018 Average Occupancy

Logistics – Ports











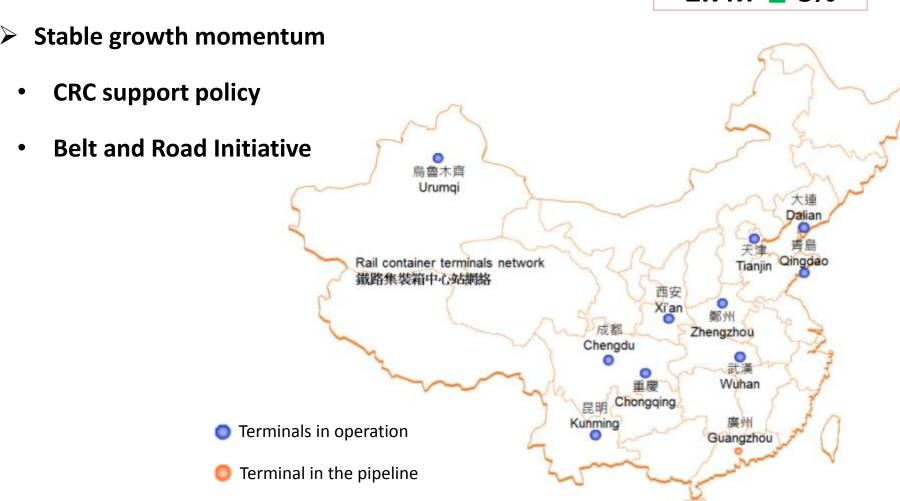
	Xiamen Container Terminal Group	Tianjin Five Continents	Tianjin Orient Container
Attributable interest (%)	20	18	24.5
FY2018 Throughput (TEUs)	8.2M	2.7M	1.1M
JV expiry	2063	2035	2027

Logistics – Rail Logistics

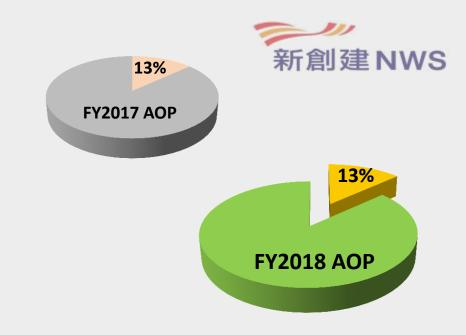


China United Int'l Rail Containers ("CUIRC") (NWS: 30%)

FY2018 Throughput
2.7M 18%



Aviation – Overview



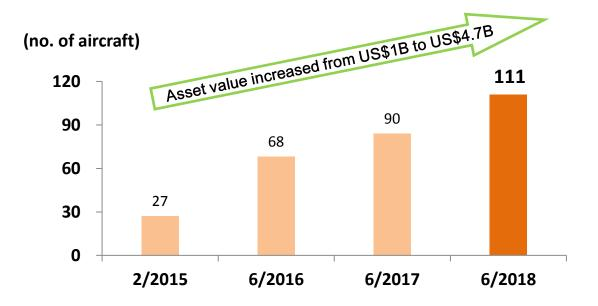


- Goshawk Aviation ("Goshawk")
 - > Major acquisition
 - > Direct order book

Aviation – Aircraft Leasing



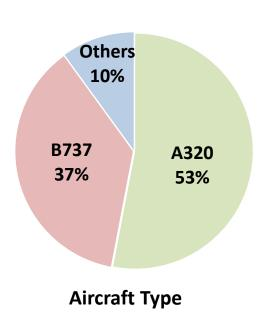
- > Aircraft Leasing Portfolio
 - Fleet size of 111 (Asset Value US\$4.7B)
 - Young fleet (average 3.5 years)
 - Long operating leases (average 7.4 years remaining)



Aviation – Aircraft Leasing (Cont'd)



> Active Portfolio Management

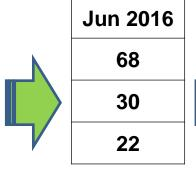


North
America
16%

Europe
22%

Asia and
Middle-East
58%

No. of aircraft 27
No. of lessees 15
No. of countries 13





Geographical Spread

	Jun 2018
	111
>	46
	29

Aviation – Goshawk (NWS: 50%)





> Acquisition of Sky Aviation Leasing Int'l Limited ("SALI")

Fleet size: 51 aircraft*

Value: approx. US\$3B

Completion: Sep 2018

^{*}Owned and committed as at 30 Jun 2018

Aviation – Goshawk (Cont'd)



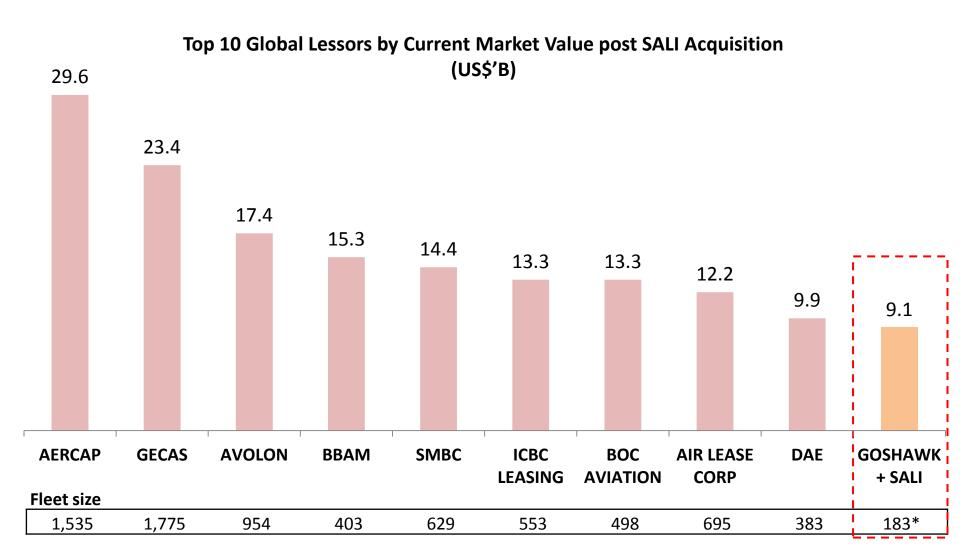
- > Direct orders
 - 20 Boeing 737MAX
 - 20 Airbus A320neo
 - Delivery: Between 2023 2025





Aviation – Goshawk (Cont'd)





Source: Ascend database as of 31 Mar 2018

^{*}Proforma basis including owned, managed and committed aircraft but excluding direct order for 40 aircraft due to be delivered between 2023-2025.





For the year ended 30 June	2018 (HK\$'M)	2017 (HK\$'M)	Change (%)
Facilities Management	(73.1)	301.1	124
Construction & Transport	1,212.9	1,131.8	7
Strategic Investments	301.1	284.5	1 6
Total	1,440.9	1,717.4	1 6

Facilities Management – Overview









- Hong Kong Convention and Exhibition Centre ("HKCEC")
- Free Duty business
- Gleneagles Hong Kong Hospital ("GHK Hospital")

Facilities Management





HKCEC

- Steady revenue growth from exhibition related business and food and beverages
- Over 1,000 events were held with total patronage approx. 8M



Free Duty

- Performance improved in 2HFY2018
- Traveller volume at land border crossing terminals down 2%
- Fully renovated shops

Facilities Management

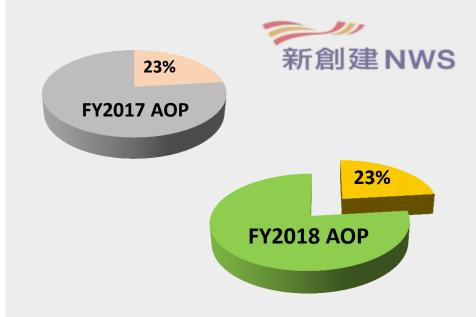


GHK Hospital (NWS: 40%)

- > Full clinical services available
- ➤ Performance in line with expectation with continuous patronage growth
 - Insurance companies
 - Visiting doctors (800+)



Construction & Transport – Overview





- Top tier construction companies
- Leading bus and ferry operators

Construction & Transport



- ☐ Construction
 - **→** Hip Hing Construction
 - Gross contract-on-hand: HK\$47.1B



- Remaining value: HK\$21.2B
- Disposal of Hip Seng Group
 - Completion on 21 Aug 2018
 - Reclassified as held for sale asset

Construction & Transport (Cont'd)



- **□** Transport
 - NWS Transport Services Limited ("NWST")
 - Bus company profit down 63% (HK\$340M to HK\$127M)
 - 12% fare hike pending approval



Outlook Growth Drivers

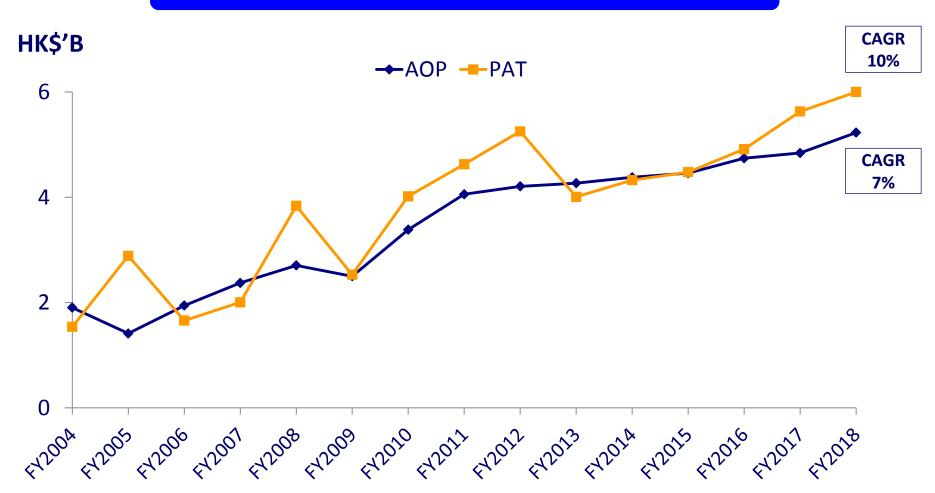


- > Infrastructure
 - Roads traffic growth; potential acquisitions
 - Environment strong project pipeline
 - Aviation SALI acquisition
- > Services
 - Construction buoyant construction market; tender for major contracts

Stable Earnings Growth



Attributable Operating Profit and Profit After Tax





Disclaimer

NWS Holdings Limited ("NWS Holdings") makes no representation or warranty of any kind, express, implied or statutory regarding the accuracy or completeness of the information contained. The information in this presentation is prepared solely for information purposes only.

Users and readers are cautioned not to place reliance on forward-looking information contained in this presentation. NWS Holdings is under no obligation whatsoever to update or revise any forward-looking statements to reflect events or circumstances that arise subsequent to the release of this presentation.

This presentation should not be treated or relied upon to form the basis of any investment decision. Neither does it constitute or form part of any advice to sell or an invitation to subscribe for, hold or purchase any securities or any other investments.

NWS Holdings and/or its affiliated companies and/or their respective employees or Agents will not accept any responsibility nor liability for any damages or losses of any kind arising from the reliance or use of the information contained herein.



Q&A